Contemporary Attitudes Toward Motorcycle Riding Safety and Riding Risk Factors – Part 2

International Motorcycle Safety Conference

March 30, 2006

Robert J. Rowe
Executive Vice President
Irwin Broh & Associates

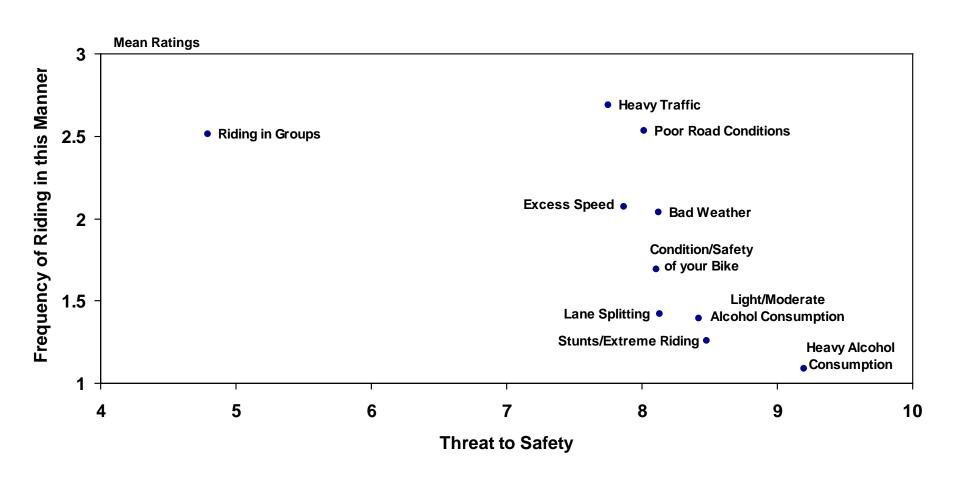


Motorcycle Riding Risk Factors

- Poor road conditions (gravel, potholes, construction, etc.)
- Bad weather (rain, snow, fog, etc.)
- Excess speed (riding over the speed limit)
- Light/Moderate alcohol consumption (by you)
- Heavy alcohol consumption (by you)
- Condition/Safety of your bike (tires, brakes, etc.)
- > Stunts/"Extreme" riding (popping wheelies, etc.)
- Heavy traffic
- Lane splitting (driving up the middle of two lanes of traffic)
- Riding in groups (with several other motorcycle riders)



Motorcycle Riding Risk Factors





Motorcycle Riding Risk Factors Mean Frequency Ratings

	Grand						Off-road/ Enduro/
Risk Factor	Total	Scooter	Traditional	Cruiser	Touring	Sport Bike	Motocross
Heavy traffic	2.69	2.24	2.70	2.90	3.07	2.93	1.56
Poor road conditions	2.53	2.26	2.53	2.58	2.51	2.53	2.58
Riding in groups	2.51	1.72	2.20	2.88	2.88	2.54	2.13
Excess speed	2.07	1.55	1.94	2.10	2.29	2.53	1.97
Bad weather	2.04	1.70	1.96	2.10	2.21	2.05	2.02
Condition/Safety of your bike	1.69	1.76	1.75	1.66	1.63	1.83	1.57
Lane splitting	1.42	1.33	1.39	1.43	1.46	1.69	1.13
Light/Moderate alcohol consumption	1.39	1.31	1.36	1.48	1.47	1.34	1.20
Stunts/Extreme riding	1.26	1.15	1.18	1.16	1.08	1.45	2.10
Heavy alcohol consumption	1.09	1.14	1.12	1.11	1.07	1.07	1.02

Scale: 1=Never, 2=Seldom, 3=Occasionally, 4=Frequently, 5=Always



Attitudes Toward Drinking and Driving

Percent Yes

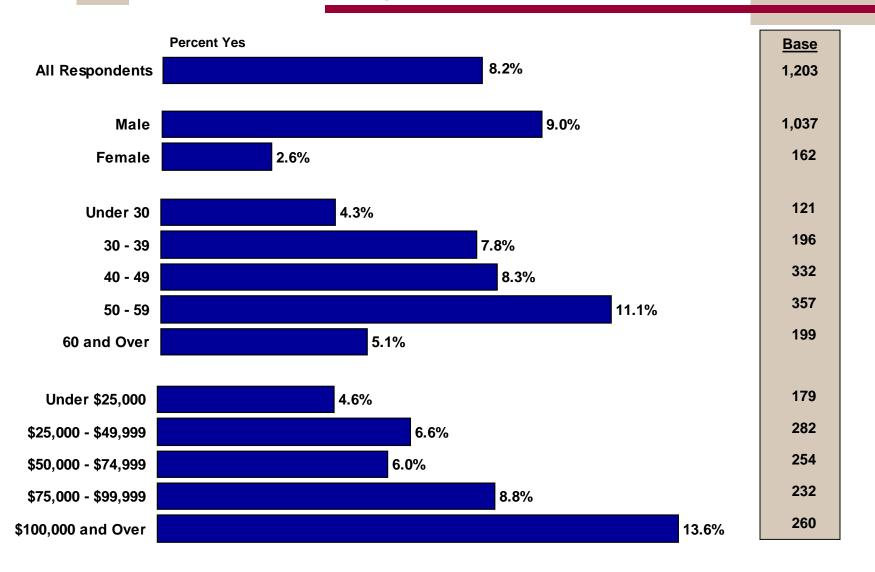
	When Driving a Car/Truck/ Van/SUV
I won't drive if I've had any alcohol at all	47.4%
I'll drive if I've only had 1 or 2 drinks	43.3
I'll drive even if I'm feeling a little tipsy	8.1
I'll drive even if I'm definitely drunk	0.5
Alcohol doesn't affect my ability to drive	0.5

-- When Driving a Motorcycle --

	Level of Education						
All Respondents	High School or Less	Tech School/ Some College	College Grad	Post Grad Work/Degree			
75.0%	81.2%	72.8%	73.9%	68.7%			
21.2	14.3	23.8	22.3	27.6			
2.6	2.7	2.3	2.7	3.0			
0.6	0.7	0.5	0.8	0.7			
0.6	1.0	0.5	0.4				

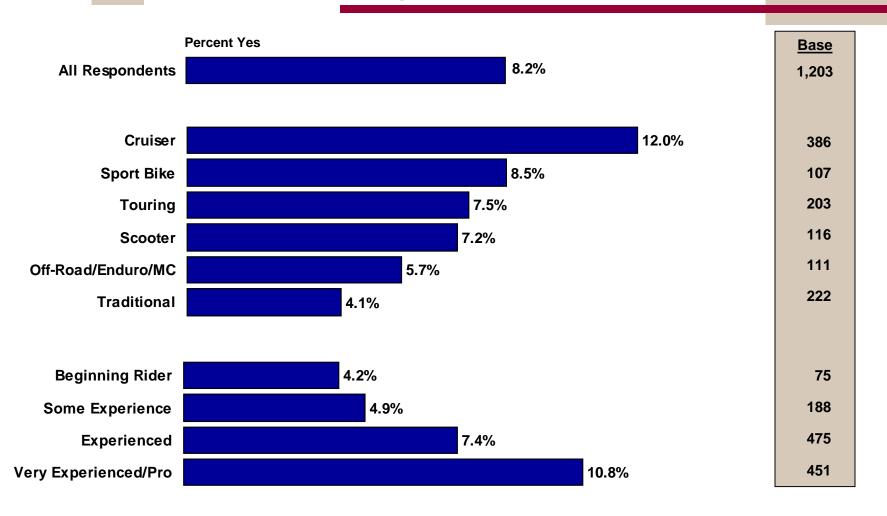


Incidence of Motorcycle Driving Following Alcohol Consumption



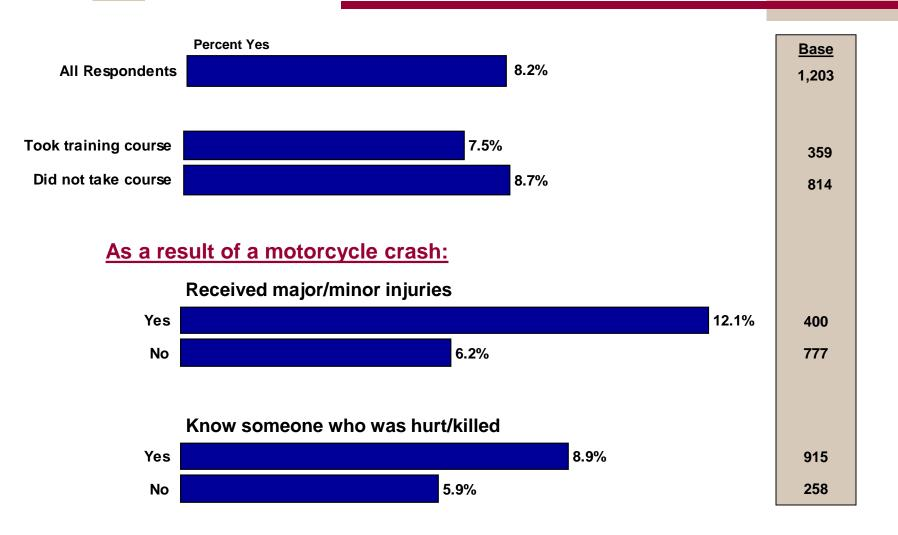


Incidence of Motorcycle Driving Following Alcohol Consumption



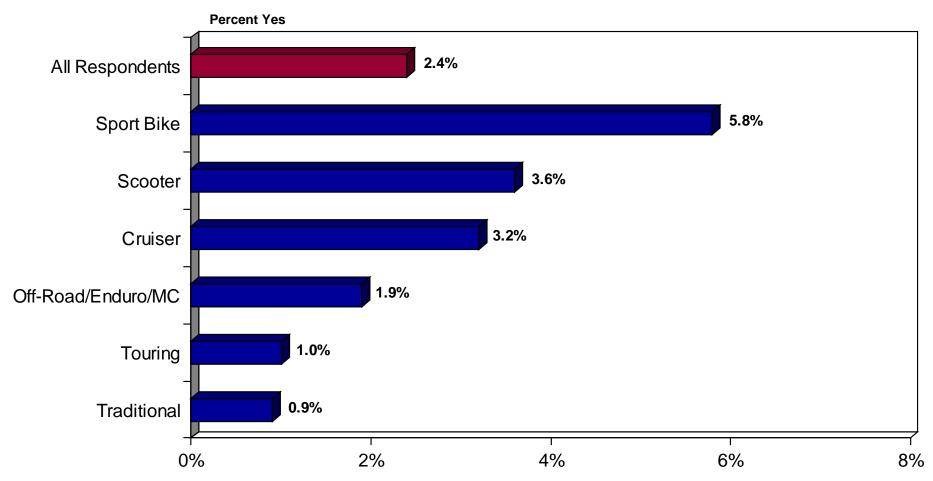


Incidence of Motorcycle Driving Following Alcohol Consumption



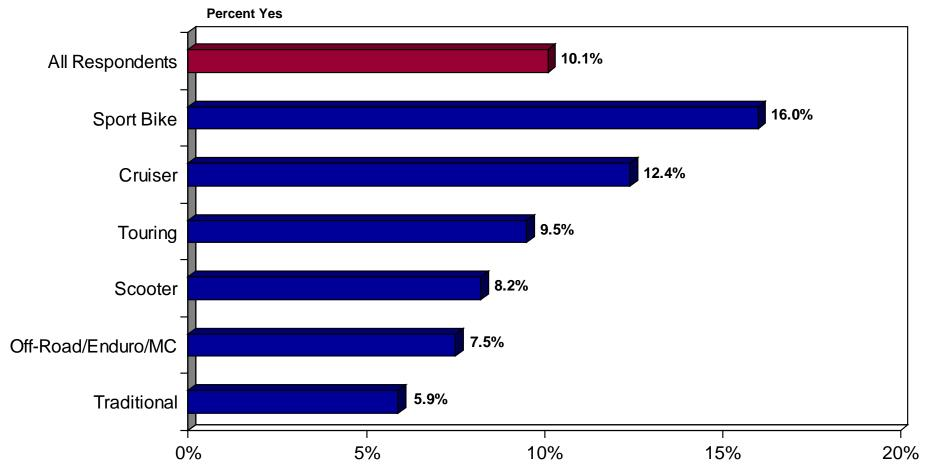


During the past 12 months, I felt I had to ride after having too much to drink.



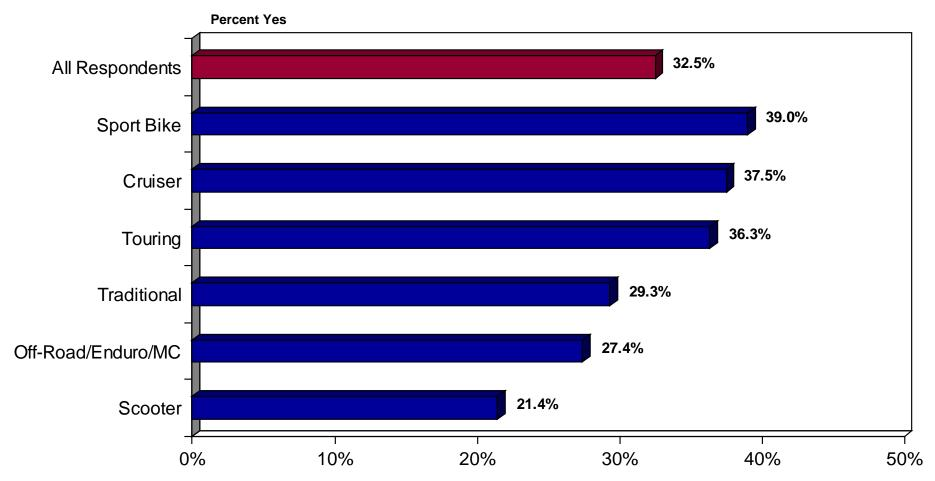


During the past 12 months, I decided <u>not</u> to ride after having too much to drink.





I have stopped a fellow rider from riding a motorcycle after they had too much to drink.





A fellow rider has stopped me from riding a motorcycle because they felt I had too much to drink.

